

# RAM (LUX) Systematic Funds - US SUSTAINABLE EQUITIES - ESG Report

All the data, graphs and positions in this report are as of 2022-05-31

Marketing Material – For professional investors only. Please read the KIID and Prospectus before taking an investment decision

The investible universe is the MSCI North America Index constituents excluding companies domiciled in Canada.

Sustainability is systematically incorporated in the fund's investment process through exclusions, ESG integration in stock selection, as well as through ESG and carbon footprint targets at portfolio construction. The Fund promotes sustainability but does not have a sustainable investment as its objective (Article 8 Regulation (EU) 2019/2088 SFDR).

The fund doesn't invest in companies in violation of international standards, or whose activities are causing severe damage to the environment or to society, according to RAM AI's Exclusion Policy.

The extensive research by the Systematic Equity team on structured and unstructured ESG datasets is capitalized upon for an optimal integration of ESG in the investment process, with dozens of ESG alpha inputs being integrated in our stock selection. When weights are optimally allocated to stocks within our portfolio, ESG and carbon footprint targets are set, aiming to provide the fund's selection an attractive ESG and low-carbon profile.

Finally, RAM AI's systematic investment philosophy being driven by technology and data, we engage with companies on reporting more on ESG, in collaboration with peers and international agencies, with a particular attention to carbon emission data. This reports intends to provide an overview of some of the main carbon-footprint and broad ESG metrics of the portfolio.

RAM (LUX) SF - US SUSTAINABLE EQUITIES has an ESG Rating of :



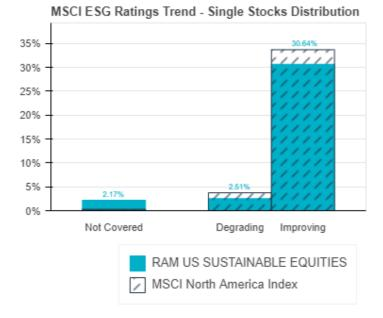
#### Its benchmark (MSCI North America Index) has an ESG Rating of :



### **MSCI ESG Ratings and Scores**



#### Source: RAM Active Investments, MSCI ESG, FactSet



## MSCI ESG Scores (out of 10)

	Fund	Benchmark
Environmental	6.69	6.64
Social	5.40	5.08
Governance	5.41	4.98
ESG (industry adj.)	7.08	6.32

#### The ESG Rating takes into account Environmental, Social and Governance metrics for each company in the portfolio and compares companies with each others by sector.

**CCC** and **B** rated companies are considered laggards.

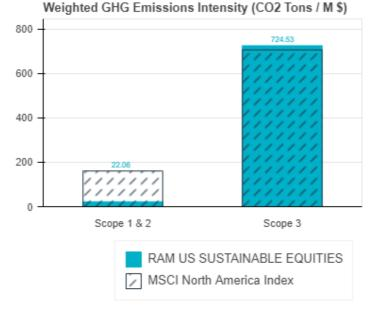
**BB**, **BBB** and **A** rated companies are considered average.

**AA** and **AAA** rated companies are considered leaders.

The ESG Rating Trend indicates the rating change from previous to current reports for each company.

Source: RAM Active Investments, MSCI ESG, FactSet

### **GHG Emissions Intensities**



Source: RAM Active Investments, MSCI ESG, FactSet

The Carbon Intensity is obtained by dividing the GHG Emissions (in tons) by the total sales of the company (in Mn USD). We provide here a weighted average of these intensities across our portfolio.

**Scope 1** emissions are direct emissions under control of the company.

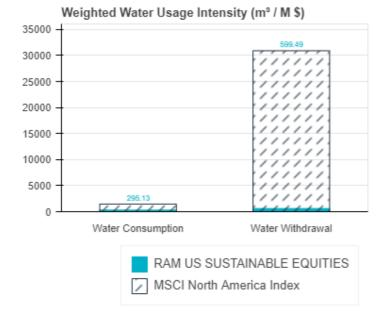
**Scope 2** emissions are indirect emissions from the energy purchased.

**Scope 3** emissions are all indirect emissions (not included in scope 2) that the company cannot control (often a large portion of a company carbon footprint).

Scope 1 & 2: the fund is **86.3% lower** than the benchmark.

Scope 3: the fund is **2.7% higher** than the benchmark.

#### Water Usage Intensities

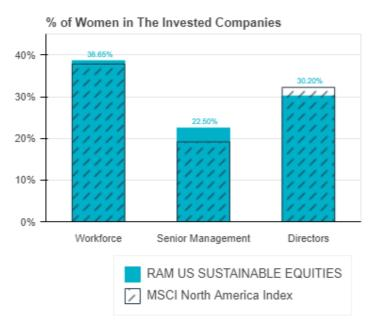


The Water Intensity is obtained by dividing the water consumption or withdrawal (in m<sup>3</sup>) by the total sales of the company (in Mn USD). We provide here a weighted average of these intensities across our portfolio.

Water Consumption: the fund is **79.7% lower** than the benchmark.

Water Withdrawal: the fund is **98.1% lower** than the benchmark.

Source: RAM Active Investments, MSCI ESG, FactSet



Source: RAM Active Investments, MSCI ESG, FactSet

We divide the presence of women in the workplace in three categories. The first is the number of women in the entire workforce of the company, the second is the number of women in the senior management roles and the third in directors roles, all of them in percentage proportions. We provide here a weighted average of these percentages across our portfolio.

Workforce: the fund is **2.1% higher** than the benchmark.

Senior Management: the fund is **17.4% higher** than the benchmark.

Directors: the fund is **6.4% lower** than the benchmark.

#### **Board Independence**

The board independence is measured as the percentage proportion of the board that is composed of independent members. We provide here a weighted average of this percentage across our portfolio.

As of 2022-05-31, the portfolio has an average board independence of **81.48%** and the benchmark has an average board independence of **82.45%**.

### **Severe Controversies Involvement**

The controversies we analyse span the three pillars of ESG with events like Waste, Human Ressources, Privacy of Data or Responsible Investing. We provide the number of controversies of the companies in our portfolio for the full history of our dataset as well as for the past year (until the reporting date).

The stocks in our portfolio have not been involved in any controversy in the last 12 months.

In the past year, the stocks in the benchmark have been involved in 4 controversies.

In the past year, the stocks in the investible universe have been involved in 4 controversies.

## Women in the Workplace

The Sub-Fund is actively managed with reference to the benchmark MSCI Daily Net TR North America USD. The composition of the Sub-Fund's portfolio may differ significantly from that of its benchmark index.

**Important Information**: RAM (LUX) Systematic Funds - US SUSTAINABLE EQUITIES is a Sub-Fund of RAM (Lux) Systematic Funds, a Luxembourg SICAV with registered office: 14, Boulevard Royal L-2449 Luxembourg, approved by the CSSF and constituting a UCITS (Directive 2009/65/EC).

This marketing document is only provided for information purposes to professional clients, and it does not constitute an offer, investment advice or a solicitation to subscribe shares in any jurisdiction where such an offer or solicitation would not be authorised or it would be unlawful. In particular, the Fund is not offered for sale in the United States or its territories and possessions, nor to any US Person (citizens or residents of the United States of America).

The Sub-Fund is registered for distribution in LUX, BE, CH, DE, DK, ES, FI, FR, GB, IT, NL, NO, SE, PT and SG\* (\*under certain conditions to qualified investors).

RAM Active Investments may decide to terminate the marketing arrangement in place in any given country in accordance with Article 93a of Directive 2009/65/EC.

## This document is confidential and is intended only for the use of the person to whom it was delivered; it may not be reproduced or distributed.

There is no guarantee that the holdings shown will be held in the future. The investment described concerns the acquisition of shares in the Sub-Fund and not in a specific underlying asset. Past performance is not a guide to current or future results. There is no guarantee to get back the full amount invested. Changes in exchange rates may cause the NAV per share in the investor's base currency to fluctuate.

Particular attention is paid to the contents of this document but no guarantee, warranty or representation, express or implied, is given to the accuracy, correctness or completeness thereof. Prior to any transaction, clients should check whether it is suited to their personal situation, and analyse the specific risks incurred, especially financial, legal and tax risks, and consult professional advisers if necessary.

Please refer to the Key Investor Information Document and prospectus with special attention to the risk warnings before investing. For further information on ESG, please refer to <u>https://www.ram-ai.com/en/regulatory-information</u> and the relevant Sub-Fund webpage.

The prospectus, constitutive documents and financial reports are available in English and French while KIIDs are available in the relevant local languages. These documents can be obtained, free of charge, from the SICAVs' and Management Company's head office and www.ram-ai.com, its representative and distributor in Switzerland, RAM Active Investments S.A. and the relevant local representatives in the distribution countries.

A summary of Investors' rights is available on: https://www.ram-ai.com/en/regulatory-information

Issued in Switzerland by RAM Active Investments S.A. which is authorised and regulated in Switzerland by the Swiss Financial Market Supervisory Authority (FINMA). Issued in the European Union and the EEA by the authorised and regulated Management Company, RAM Active Investments (Europe) S.A., 51 av. John F. Kennedy L-1855 Luxembourg, Grand Duchy of Luxembourg.